AQUA MINI





WASH BASIN

PRODUCT ID (RB.AQM.01G101.01.05)

Vitreous China wall mounted mini wash basin with overflow hole and single tap hole

FEATURES

- Vitreous China wash basin
- Contemporary design
- Single tap hole
- Rear overflow hole

INCLUDED COMPONENTS

- Wash basin fixing kit
- Overflow hole cover
- Faucets not included

WARRANTY

25 year written warranty against crazing and dunting

STANDARDS APPLICABLE

Specified model meets or exceeds the following:

- BS 3402 : 1969
- BS EN 14688 : 2006

TECHNICAL INFORMATION

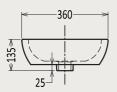
** Approximate measurements for comparison only

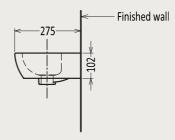
CONFIGURATION	WALL HUNG WASH BASIN WITH
Weight	7 kg
Basin Area	300 X 160 X 90 mm
Height - Floor to Rim	850 mm
Nominal Dimensions	360 X 275 X 135 mm
Faucet Hole	35 mm
Waste Hole	45 mm
Water Depth	45 mm

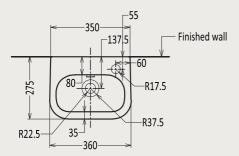
AQUA MINI WASH BASIN

TECHNICAL DRAWINGS

All drawings contain the necessary measurements, which are subject to standard tolerances. They are stated in mm, are drawn on a scale of 1:20 and are non-binding. Exact measurements, in particular for customized installation scenarios, can only be taken from the finished ceramic piece.







INSTALLATION NOTES

- Install this product according to the installation guide
- Scan for instructions



Royal Ceramics Lanka PLC.

No.20, R.A. De Mel Mawatha, Colombo 03, Sri Lanka.

© 076 6 223 344 ⋈ info@rcl.lk ∰ www.rocell.com

FOLLOW US









