



WASH BASIN

PRODUCT ID (RB.SLP.01G401.01.14)

Vitreous China floor standing Wash Basin with a pedestal (universal height), overflow hole and a single tap hole in centre.

FEATURES

- Vitreous China wash basin with pedestal
- Contemporary design
- Single tap hole in centre
- Deep bowl for comfortable use
- Rear overflow hole
- Universal height pedestal

INCLUDED COMPONENTS

- Wash basin fixing kit
- Overflow hole cover
- Faucets not included

WARRANTY

• 25 year written warranty against crazing and dunting

STANDARDS APPLICABLE

Specified model meets or exceeds the following:

• BS 3402 : 1969

• BS EN 14688 : 2006

• BS 5506 - 3:1977

BS EN 31: 1999

TECHNICAL INFORMATION

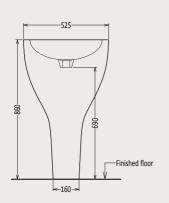
** Approximate measurements for comparison only

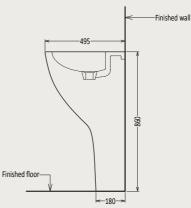
CONFIGURATION	FLOOR STANDING WASH BASIN
Weight (WB +Ped)	30.5 kg
Basin Area	440 X 340 X 125 mm
Height - Floor to Rim	850 mm
Nominal Dimensions	530 X 500 X 850 mm
Faucet Hole	35 mm
Waste Hole	45 mm
Water Depth	80 mm

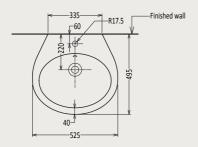
SLIDE PEDESTAL WASH BASIN

TECHNICAL DRAWINGS

All drawings contain the necessary measurements, which are subject to standard tolerances. They are stated in mm, are drawn on a scale of 1:20 and are non-binding. Exact measurements, in particular for customized installation scenarios, can only be taken from the finished ceramic piece.







INSTALLATION NOTES

- · Install this product according to the installation guide
- Scan for instructions



Royal Ceramics Lanka PLC.

No.20, R.A. De Mel Mawatha, Colombo 03, Sri Lanka.

© 076 6 223 344 ⋈ info@rcl.lk ∰ www.rocell.com

FOLLOW US









